

# Welcome to PRT

Incoming 6th Grade Enrollment Information

# Meet Our Administration & Counseling Staff

Dr. Jenna Jones

#### **Brandon Mellen**

Jennifer Stoskopf



Principal



Assistant Principal

Works with:

\*7th grade - Team Glacier

\*8th grade



Assistant Principal

Works with:
\*6th grade
\*7th grade - Team Tundra

**Ariel Brown** 



Counselor

Works with: \*7th grade (Team Glacier) \*8th grade



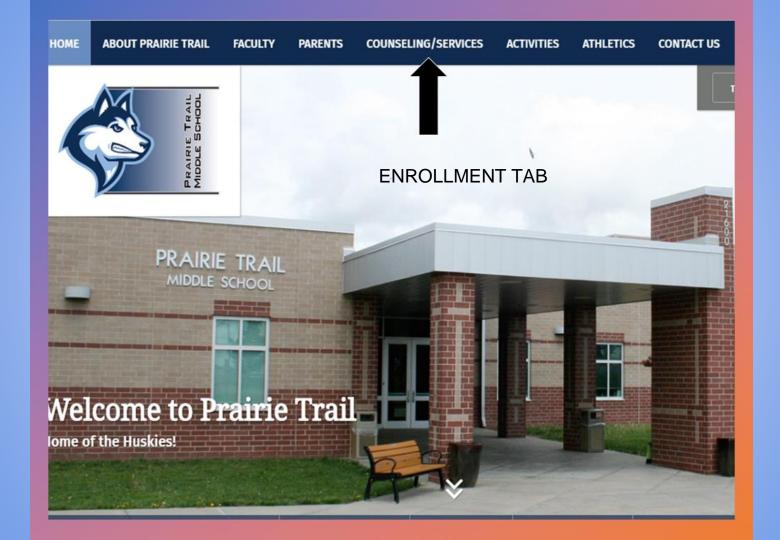
Katie Vena

Counselor

Works with:
\*6th grade
\*7th grade (Team Tundra)



**TSTAFF** 



Home > Counseling/Services > Counseling > Enrollment

#### Counseling

Counseling Staff

Student Support

**Enrollment** 

### Planning Guides 2024-2025

#### **Program Planning Guide - Middle School**

Click on the link to view the Program Planning Guide for middle school students.

#### **High School Enrollment Information**

Click here to access high school enrollment information.

#### Curriculum Information 2024-2025

If you would like more information regarding class options, please hover over the 'Parents' Channel Tab above and select 'Academic Rescources'. This information is from the parent meeting for incoming seventh and eighth grade students

## 24-25 MIDDLE SCHOOL Program Planning Guide (PPG)

- Gives you a brief overview of the course.
- Informs you of any prerequisites and grade level.



https://www.olatheschools.org/Page/2480



#### Prairie Trail Middle School 6th Grade Enrollment Form



\*\*Due on or before Friday, February 3rd, to your 5th grade teacher\*\*

Legal Student Name:	District ID Number:	
Parent Name (Printed):	Parent Signature:	
REQUIRED CLASSES: 5.5 CREDITS		
Students are pre-enrolled in Language Arts, Mat Literacy 6.	h (Math 6 or Math 6 Plus), Science, Social Studies, PE and	

ELECTIVE C	OURSES: 1.5 CREDITS	CREDIT	REQUEST
QUARTER ELECTIVES			
AR 000	Exploring Art	0.25	
CP 000	Computer 6	0.25	
FL 000	French 6	0.25	
FL 006	World Language Exploratory	0.25	
FL 010	Spanish 6	0.25	
HE 000	Focus on FACS 6	0.25	
IT 020	Flight & Space	0.25	
LA 135	Communication/Multimedia	0.25	
PA 150	Theatre 6	0.25	
YA 295	Leadership Today 6	0.25	
	SEMESTER/YEAR ELECTIVES	5	
PA 100	Choir 6 - First Semester Only	0.5	
PA 100 A/B	Choir 6 - Full Year	1.0	
PA 001 A/B	Band/Woodwind *	1.0	
PA 002 A/B	Band/Percussion *	1.0	
PA 003 A/B	Band/Brass *	1.0	
PA 061 A/B	Orchestra/Violin or Viola*	1.0	
PA 062 A/B	Orchestra/Cello*	1.0	
PA 063 A/B	Orchestra/Bass*	1.0	
	ACADEMIC SUPPORT		
YA 000R	Resource 6 (per IEP)	1.0	
YA 000G	Resource QUEST 6 - Semester 1 (per IEP)	0.5	
YA 000G	Resource QUEST 6 - Full Year (per IEP)	1.0	
YA 290	Guided Study – First Semester	0.5	
YA 290 A/B	Guided Study – Full Year	1.0	

#### ELECTIVES

Each student will have 1.5 credits of elective courses. Resource and QUEST classes count toward total elective credits.

For Quarter Electives, please rank 1-10, with 1 being the one you like the most, 2 your second choice, 3 your third choice, etc. with 10 being your least liked, in the REQUEST column.

For Semester/Year Electives, please put an X in the REQUEST column if you want one or more. These electives take priority over Quarter Electives.

#### ACADEMIC SUPPORT

Students **must** have an IEP to enroll in Resource or QUEST.

These classes count towards the 1.5 elective credit total.

*If enrolling in Band or Orchestra, please	fill out the following information:
I currently play	(instrument). I played in the $5 \mathrm{th}$ grade band/orchestra: YES or NO (circle one)

Teacher Recommendations: \_\_\_\_ Guided Study (.5) \_\_\_\_ Guided Study (1.0)

## **Required Classes**

#### 6th Grade:

- Math 6 or Math 6+
- Language Arts 6
- Social Studies 6
- Science 6
- PE/Health (Full year)
- Literacy 6 (semester)

#### 7th Grade:

- Math 7 or Math 7+
- Language Arts 7
- Social Studies 7
- Science 7
- PE/Health (semester)
- Literacy 7 (semester)

# **Example Schedule**

Hour	1st Semester	2nd Semester	
1	Math	Math	
2	Science	Science	
3	Social Studies	Social Studies	
4 Language Arts		Language Arts	
5	PE/Health	PE/Health	
6	Elective Q1/Q2	Literacy 6	
7	Elective Q1/Q2	Elective Q3/Q4	

### **Elective Classes**

#### 6th Grade:

Students will have the opportunity to do exploratory electives for each quarter.

#### 6th Grade:

#### **Semester Electives**

- O Choir (can take both 1st and 2nd)
- O Band (can take both 1st and 2nd)

#### Quarter Electives (can take up to 6)

- Spanish 6
- o French 6
- World Language Exploratory
- Flight and Space
- Communications/Multi-Media 6
- Focus on FACS
- o Art 6
- o Computer 6
- Leadership 6
- Theatre 6



#### Example of a completed enrollment form:



ELECTIVE CO	URSES: 1.5 CREDITS	CREDIT	REQUEST
QUARTER ELECTIVES			
AR 000	Exploring Art	0.25	6
CP 000	Computer 6	0.25	10
FL 000	French 6	0.25	1
FL 010	Spanish 6	0.25	5
FL 006	World Language Exploratory	0.25	2
HE 000	Focus on FACS 6	0.25	3
IT 020	Flight & Space		9
LA 135	Communication/Multimedia		4
PA 150	Theatre 6	0.25	8
YA 295 Leadership Today 6		0.25	7
SEMESTER/YEAR ELECTIVES			
PA 100 A/B	Choir 6 - Full Year	1.0	
PA 100	Choir 6 - First Semester	0.5	
PA 001 A/B	Band/Woodwind	1.0	
PA 002 A/B Band/Percussion		1.0	
PA 003 A/B Band/Brass		1.0	
PA 061 A/B	Orchestra/Violin or Viola	1.0	
PA 062 A/B	062 A/B Orchestra/Cello		X
PA 063 A/B Orchestra/Bass		1.0	
ACADEMIC SUPPORT			
YA 000R	Resource 6	1.0	
YA 000G	Resource QUEST 6 – Semester	0.5	
YA 000G	Resource QUEST 6 – Full Year	1.0	
YA 290	Guided Study – First Semester	0.5	
YA 290 A/B	Guided Study - Full Year	1.0	

\*If enrolling in Band or Orchestra, please fill out the following information:

I currently play \_\_\_\_\_\_ (instrument). I played in the 5th grade band/orchestra: YES or NO (circle one)\*

Teacher Recommendations: \_\_\_\_ Guided Study (.5) \_\_\_\_ Guided Study (1.0)

#### Prairie Trail 6<sup>th</sup> Grade Counselor:

Katie Vena



kavena@olatheschools.org

913-780-7280

## **Enrollment Forms are Due...**

Monday, January 29th

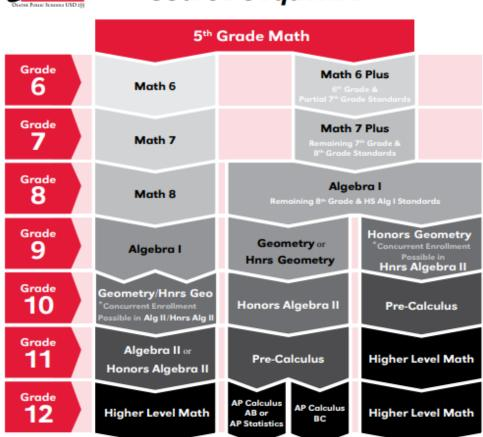
Please look over your student's enrollment form and **sign it** before they turn it in.

Any questions? Feel free to email Mrs. Vena

at kavena@olatheschools.org



### Secondary Math Course Sequence



#### **New District Pilot Option**

- Math 6 students received a letter last week from their current math teachers about this program.
- Math 6 students have the opportunity to advance to Math 7+.
- This opportunity is ONLY for current Math 6 students.



#PRTFamily



School Website **Twitter** 

Your Student

**Who to Contact?** 

**Teacher / Counselor Grade Level Administrator Principal** 

## A Day at Prairie Trail...























## PRT Hallway Expectations Video...











# WAG: What Amazing Growth

## December 6 - December 10

Monday	Tuesday	Wednesday	Thursday	Friday
Announcements (2 min)	Announcements (2 min)	Announcements (2 min)	Announcements (2 min)	Announcements (2 min)
BOOK 'EM (15 min)	BOOK 'em (15 min)	BOOK 'em (15 min)	Management	BOOK 'em
Question of the Day (5 min)	Question of the Day (5 min)	Question of the Day (5 min)		Question of the Day (5 min)
WAG LESSON		Thursday	Second Step/ SEL Lessons (17 min)	

Middle School Sports



# **Fall**

Volleyball Football Cross Country

# Winter

Girls Basketball Boys Basketball



Track
Cheer & Dance
Tryouts



# Sports Eligibility

# **Requirements**

Pass 5 Classes
KSHSAA Physical
Concussion Form
Substance Abuse Form
Transportation Form

# Olathe Middle Schools

Passing all classes
Substance Abuse Form
Transportation Form

Physicals must be completed **after** May 1, 2023

Many more ways to get involved!

Band
Orchestra
Choir
Theatre
Musical
MLK Contest
Clubs

Intramural Wrestling
Summer Weights
KAY Club
Math Counts
Robotics

**Sources of Strength** 

**PACK** 







# Thank you!!

